

Creating an Animal Identifier Model by Deep Learning

Md. Naeem Aziz*

*MSc, Department of Computer Science & Engineering, Daffodil International University, Bangladesh

Corresponding Email: *nknaeem14@gmail.com

Received: 25 October 2022 Accepted: 11 January 2023 Published: 13 February 2023

Abstract: This paper attempts to make a YOLOv3 model which can detect and identify animals. YOLOv3 is a deep-learning technique for object identification. Suppose, there're many animals in a place. When the picture of the animals are converted as picture data and then, if the researcher input that picture data in the research model and searches for a cat from that picture data and if there's a cat in that picture data then the research model, the YOLOv3 model can identify and identify the cat from that picture data easily. The research model, the YOLOv3 model will do the same for other animals too. So, the researcher makes a model which can identify animals and show which animal it is by using a deep-learning algorithm called YOLOv3.

Keywords: YOLOv3, Identify, Identify, Deep-Learning, Algorithm.

1. INTRODUCTION

In this research, the researcher uses the deep-learning technique. For identification, the researcher used, "you only look once version 3", the YOLOv3 algorithm. This model can identify animals like dogs, cats, rabbits, rats, etc. Computers can learn from deep learning, which is a gestalt of machine learning by a specimen, just as humans do. Driverless cars use deep learning to recognize stop signs and distinguish pedestrians and lampposts. Deep learning enables machines to do what humans do naturally: learn from a specimen. This is the key to driverless cars, which can recognize a stop sign and distinguish pedestrians from lampposts. Here, in that research, the researcher does deep learning to recognize specific animal names by seeing their picture. First, the researcher trains the model to identify the object, and for the image sample, first, the researcher labels the image by labeling software. Then, train the model by Google Colab more than a thousand times to gain the YOLO weight file for the perfect result. Then, the researcher uploads the weight file in Pycharm and does python code to make the research model which can identify animals.

International Journal of Research in Science & Engineering ISSN: 2394-8299 Vol: 03, No. 02, Feb-Mar 2023 http://journal.hmjournals.com/index.php/IJRISE DOI: https://doi.org/10.55529/ijrise.32.46.53



Literature Review

Fruit recognition using the YOLOV3 algorithm

Computers can learn from deep learning, which is a gestalt of machine learning by a specimen, just as humans do. Driverless cars use deep learning to recognize stop signs and distinguish pedestrians and lampposts. Deep learning enables machines to do what humans do naturally: learn from a specimen. This is the key to driverless cars, which can recognize a stop sign and distinguish pedestrians from lampposts. Here, in that research, they do deep learning to recognize specific fruits' names by seeing their picture [1], [2].

Application of deep learning in object detection

This research offers the sphere of pc imagination and prescient, in particular for the utility of intricate studying in item identifying tasks. On the other hand, there's an unostentatious precis of the picture data and intricate gaining knowledge of the code that is generally utilized in laptop providence. then again, the new datum is built subsequent to the ones usually used datum, and select one of the networks known as quicker r-cnn to paintings on this new datum, via the test to predominance the appropriation of those networks, and via the exploration of the effects to examine the grandeur of evaporated studying nomenclature and the grandeur of the datum for intricate getting to know [3].

Research Question

- I. Is the research model identify the animal?
- II. Is the research model identify the specific animal from a picture data of many animals?

Research Objectives

1.1 General Objective:

1. To create an identification model to identify the specific animal from a picture of many animals according to command.

4.2 Specific Objectives:

- 1. To create an object identification model.
- 2. To create a model to identify animals.
- 3. To identify the specific animal from many animals.

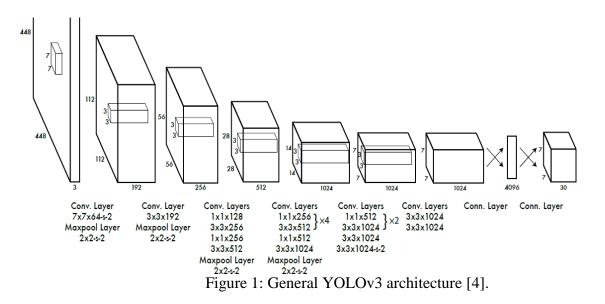
2. METHODOLOGY

At first, the researcher makes a YOLOv3 model which is a deep-learning technique to detect and identify animals.

International Journal of Research in Science & Engineering ISSN: 2394-8299

Vol: 03, No. 02, Feb-Mar 2023 http://journal.hmjournals.com/index.php/IJRISE DOI: https://doi.org/10.55529/ijrise.32.46.53





This is the general architecture of the research model by which one can create object identifiers. The architectonics of the YOLOv3 characteristic identifier turned into spurred by other famous architectures like RCNN and SNN. Darknet-53, the call of YOLOv3 characteristic identifier, had many convolutions with pass connections like RCNN and a complete of some prediction heads like SNN seizing YOLOv3 to method picture at a specific local astringency. YOLOv2 contained a total of 22 convolutions and five max pool operations. function map peak represents spatial resolution. YOLOv2 employed the use of resolution augmentation throughout education [5].

YOLOv3 Loss Function

YOLO loss function has three parts. Those are demarcated boxes, confidence, and classification. Now, we will see and understand the equation of the YOLO loss function. The equation of the YOLO loss function is given below:

$$\begin{split} \lambda_{coord} & \sum_{i=0}^{S^2} \sum_{j=0}^B \mathbf{1}_{ij}^{obj} [(x_i - \hat{x}_i)^2 + (y_i - \hat{y}_i)^2] \\ &+ \lambda_{coord} \sum_{i=0}^{S^2} \sum_{j=0}^B \mathbf{1}_{ij}^{obj} [(\sqrt{w_i} - \sqrt{\hat{w}_i})^2 + (\sqrt{h_i} - \sqrt{\hat{h}_i})^2] \to \text{Bounding Box} \\ &+ \sum_{i=0}^{S^2} \sum_{j=0}^B \mathbf{1}_{ij}^{obj} (C_i - \hat{C}_i)^2 + \lambda_{noobj} \sum_{i=0}^{S^2} \sum_{j=0}^B \mathbf{1}_{ij}^{noobj} (C_i - \hat{C}_i)^2 \to \text{Confidence} \\ &+ \sum_{i=0}^{S^2} \mathbf{1}_i^{obj} \sum_{c \in classes} (p_i(c) - \hat{p}_i(c))^2 \to \text{Classification} \end{split}$$

Copyright The Author(s) 2023. This is an Open Access Article distributed under the CC BY license. (http://creativecommons.org/licenses/by/4.0/) 48



In this loss feature (Equation: four), (1iobj) refers to the presence of an item in cellular (i), and (1ijobj) refers to (jth) the item in mobile is anticipated using the demarcate box. The regularisation parameters (λ coord) and (λ noobj) are essential for the loss feature to be balanced. The loss corresponding with predicted demarcated container vicinity coordinates (x, y) is computed within the first component and the ground fact information within the education setting has demarcated container coordinates of (\hat{x} , \hat{y}). Inside the Yolo algorithm (λ coord) the fee is taken to be five.0 and whether or not a mistake happens, it suggests a constant that will increase the penalty. The quantity demarcated ate bins within the sieve is given by using B, whilst the range of cells within the sieve is given via S2. Inside the 2nd element, (C) represents the extent of self-assurance and the expected demarcate field with the ground truth box's IOU is (C). on this model (λ noobj) the cost is taken to be zero.5 and while there's no object, it's miles applied to make the loser less concerned approximately self-belief. Within the closing component (Equation: 4), for the category, this loss is the sum of squared blunders loss. Inside the period (1iobj), whilst there's an item on a cell then it is 1, and when there is not, it is 0.

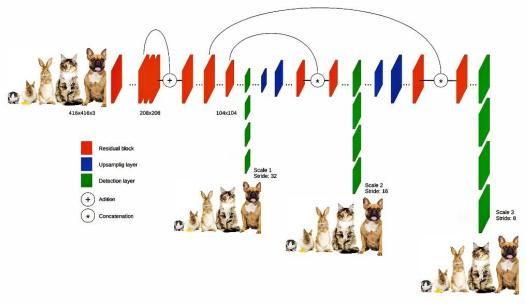


Figure 2: Layer architecture of YOLOv3

This is the layered architecture of the YOLOv3 model. The architectonics of the YOLOv3 characteristic identifier turned into spurred by other famous architectures like RCNN and SNN. Darknet-53, the call of YOLOv3 characteristic identifier, had many convolutions with pass connections like RCNN and a complete of some prediction heads like SNN seizing YOLOv3 to method picture at a specific local astringency. There are three types of layers in that architecture. The red one is the residual block. The blue one is upsampling layer and the third one is the detection layer. The "+" one is for addition and the "*" one is for concatenation. At first, the data will pass the residual block and change its size of it to 208*208, then it will again change its size and go for the upsampling larger and at last, it will go to the detection layer and the model will detect the object according to the command from the classes section.



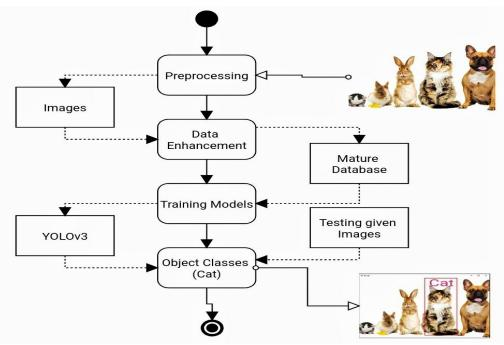


Figure 3: UML diagram of the working process of the model.

This is the UML diagram of how the research model is working to detect the object. Here, the researcher shows only the cat but if we command any other animal in the classes section then it will find, detect and identify that animal too [6].

3. DISCUSSION & EXPERIMENTAL RESULT

Discussion

In this research, the researcher tries to make a YOLOv3 model that could discover and identify animals. YOLOv3 is a deep-getting-to-know method for item identification. suppose, there're many animals in a place. whilst the picture of the animals are converted as picture statistics and then if the researcher enters the photograph facts in the research version and searches for a cat from that photograph facts, and if there's a cat in that image information, then the studies model, the YOLOv3 model can perceive and perceive the cat from that photo records easily. The research version, the YOLOv3 version will do the equal for different animals too. So, the researcher makes a version that may perceive animals and display which animal it's miles by way of the use of a deep-studying algorithm known as YOLOv3. In this study, the researcher makes use of the deep getting to know approach. For identification, the researcher used, "you most effective appearance as soon as version 3", the YOLOv3 algorithm. This model can identify animals like puppies, cats, rabbits, rats, and so on. computer systems can study from deep learning, that's a gestalt of machine learning by using a specimen, just as people do. Driverless cars use deep learning to recognize and prevent signs and symptoms and distinguish pedestrians and lampposts. Deep learning enables machines to do what humans do obviously:



research from a specimen. this is the important thing to driverless cars, which may recognize a stop sign and distinguish pedestrians from lampposts. here, in that research, the researcher does deep learning to apprehend particular animal names by seeing their picture [2], [3]. First, the researcher trains the model to perceive the item, and for the photographed pattern, first, the researcher labels the picture via the labeling software program. Then, train the model via Google Colab more than 1000 times to advantage of the YOLO weight file for the correct result. Then, the researcher uploads the weight report in Pycharm and does python code to make the research model that may identify animals.

Experimental Result

🖺 Eile Edit View Navigate Code Refactor Ryn Ioc		
yolo_custom_detection) 📫 yolo_object_detection.py	🔉 🕈 🛛 🛃 🕹 🖓 yolo_object_detection 🔻 😭 🎁 🖏 📕	Q 💠 💽
g 🚍 Project 👻 😔 프 🌩 —	🐇 yolo_object_detection.py 🐇 🎽 yolov3_training_last.weights 🚿	: .
	1 ¢import cv2 A11 A3 ± 2 import glob 4 ¢import random 5	> I I
	<pre>b # Load Yolo # Load Yolo net = ov2.ann.readWet("yolov3_training_last.weights", "yolov3_testing.cfg") # Name custom object classes = ["Rat"] 2</pre>	
	13 # Images path 14 images_path = glob.glob(r*E:\train_yolo_to_detect_custom_object\images*.jpg*) 15 ■ Image - □ × 16	
Run: Pyolo_object_detection C:Users\DCL\AppData\Local\Programs\Python\PythonS16\python.exe C:Users\DCL\AppData\Local\Programs\Python\PythonS16\python.exe D: D: Python Console Python Packages Python Packages Python Console Python Packages Python Packages <		
D CREF UTF-8 4spaces Python 3.11 %		

Figure 4: Identifying Rat.

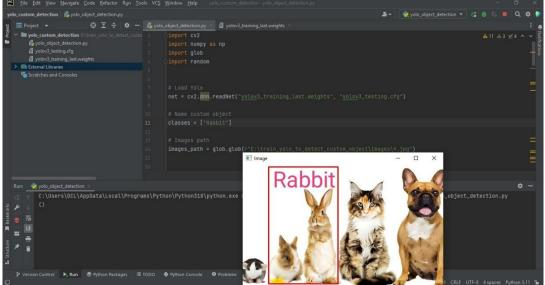


Figure 5: Identifying Rabbit.

Copyright The Author(s) 2023. This is an Open Access Article distributed under the CC BY license. (http://creativecommons.org/licenses/by/4.0/) 51



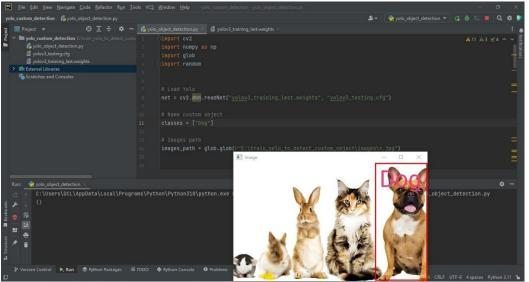


Figure 6: Identifying Dog.

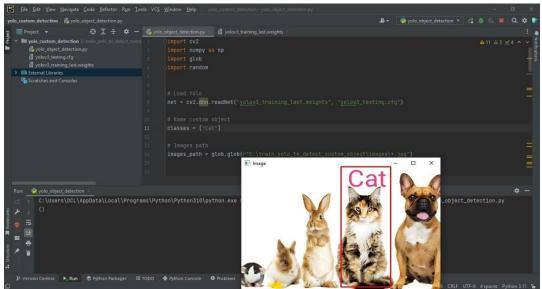


Figure 7: Identifying Cat.

In this model when we command in the classes section to discover and identify any of the animals from the picture data then the model discovers and shows us the animal if it is in the picture data. This is how this model works and shows us the result.

4. CONCLUSION

The researcher tries to make a YOLOv3 version that could find out and discover animals.YOLOv3 is a deep-gaining knowledge of approach for item identification. Think, there're many animals in an area. At the same time, the photograph of the animals is

Copyright The Author(s) 2023. This is an Open Access Article distributed under the CC BY license. (http://creativecommons.org/licenses/by/4.0/) 52



reconverted as photo facts and then, if the researcher inputs the image data inside the studies model and searches for a cat from that image data and if there's a cat in that image data, then the studies model, the YOLO version three, can understand and perceive the cat from that picture information without problems. The research version, the YOLOv3 model will do the same for other animals too. So, the researcher makes a model that can understand animals and show which animal it is by way of manner of the usage of a deep-learning set of rules called YOLOv3. This model can successfully detect, find and identify the animals and we saw it in the experimental result. With this technique, we can easily identify animals for the special people who need that gadget in their daily life. So, that's how the research model works.

5. REFERENCES

- 1. Y. Tian, G. Yang, Z. Wang, H. Wang, E. Li, and Z. Liang, "Apple detection during different growth stages in orchards using the improved YOLO-V3 model," Comput. Electron. Agric., vol. 157, pp. 417–426, 2019.
- 2. H. Mureşan and M. Oltean, "Fruit recognition from umbrages using deep learning," Acta Univ. Sapientiae Inform., vol. 10, no. 1, pp. 26–42, 2018.
- 3. X. Zhou, W. Gong, W. Fu, and F. Du, "Application of deep learning in object detection," in 2017 IEEE/ACIS 16th International Conference on Computer and Information Science (ICIS), 2017, pp. 631–634.
- 4. J. Redmon, S. Divvala, R. Girshick, and A. Farhadi, "You only look once: Unified, realtime object detection," arXiv [cs.CV], pp. 779–788, 2015.
- A. Atam, "Architecture of YOLOv3," OpenGenus IQ: Computing Expertise & Legacy, 25-Sep-2021. [Online]. Available: https://iq.opengenus.org/architecture-of-yolov3/. [Accessed: 12-Feb-2023].
- 6. Md. Naeem Aziz, "Finding Patterns of Cyber-Attacks and Creating A Detection Model to Detect Cyber-Attacks Using Machine Learning", Journal of Artificial Intelligence, Machine Learning and Neural Network, vol. 3, no. 01, pp. 8–24, Jan. 2023.